Psychopathology

# **Research Article**

Psychopathology DOI: 10.1159/000519500 Received: June 26, 2021 Accepted: September 5, 2021 Published online: December 6, 2021

# Scale for Space and Time Experience in Psychosis: Converging Phenomenological and Psychopathological Perspectives

Filipe Arantes-Gonçalves<sup>a</sup> Angelika Wolman<sup>b</sup> António J. Bastos-Leite<sup>c</sup> Georg Northoff<sup>b</sup>

<sup>a</sup>Department of Psychiatry, Clínica Psicodinâmica, Lisbon, Portugal; <sup>b</sup>Mind, Brain Imaging and Neuroethics Research Unit, Royal Ottawa Healthcare Group, University of Ottawa, Ottawa, ON, Canada; <sup>c</sup>Department of Medical Imaging, Faculty of Medicine, University of Porto, Porto, Portugal

# © Free Author Copy - for personal use only

ANY DISTRIBUTION OF THIS ARTICLE WITHOUT WRITTEN CONSENT FROM S. KARGER AG, BASEL IS A VIOLATION OF THE COPYRIGHT.

Written permission to distribute the PDF will be granted against payment of a permission fee, which is based on the number of accesses required. Please contact permission@karger.com

# Keywords

Psychosis  $\cdot$  Schizophrenia spectrum disorders  $\cdot$  Space and time experience in psychosis

# Abstract

**Introduction:** Abnormalities in the experience of space and time are fundamental to understanding schizophrenia spectrum disorders, but the precise relation between such abnormalities and psychopathological symptoms is still unclear. Therefore, the aim of our study was to introduce a novel scale for space and time experience in psychosis (STEP), specifically devised to assess schizophrenia spectrum disorders. **Methods:** The STEP scale is a semiquantitative instrument developed on the basis of several items from previous scales and phenomenological reports addressing the experience of space and time. We applied the STEP scale to three groups of subjects (patients with schizophrenia spectrum disorders, patients with predominant affective symptoms, and healthy control subjects), to whom we also applied other more general psychopathological scales, such as the Positive and Neg-

karger@karger.com www.karger.com/psp

Karger 4

© 2021 S. Karger AG, Basel

spectime subscale scores of STEP significantly correlated with each other, as well as with the remaining general psychopathological scores. *Discussion/Conclusion:* We introduced the STEP scale as a novel instrument for the assessment of experience of space and time. Its psychometric properties showed high validity and reliability to identify psychopathological symptoms and enabled to differentiate patients with predominantly psychotic symptoms from those with predominantly affective symptoms. The STEP scale provides a standardized measure for assessing disturbances in the experience of space and time. Furthermore, it probably represents a leap forward toward the establishment of an additional dimension of symptoms proposed as "spatiotemporal

ative Syndrome Scale and the Ego-Psychopathology Inven-

tory. Results: Patients with schizophrenia spectrum disor-

ders scored significantly higher on general psychopathological scales relative to subjects belonging to the other groups. The STEP scale provided good psychometric proper-

ties regarding reliability. We also tested convergent and di-

vergent validity of the STEP scale and found that space and

© 2021 S. Karger AG, Basel

Correspondence to: Filipe Arantes-Gonçalves, arantes.goncalves@gmail.com

psychopathology."

### Introduction

According to Bleuler [1, 2] and Minkowski [3], autism is a key feature of schizophrenia. Autism is often discussed in psychopathology [4–13], but its precise characterization in the setting of schizophrenia spectrum disorders remains unclear.

Eugène Minkowski [3] pointed out the altered experience of space and time as a key feature of autism in schizophrenia, in keeping with the concept proposal of "rich autism" by Bleuler [1]. Actually, patients with schizophrenia experience a so-called "time fragmentation," as well as difficulties in "synchronizing" with others at their present time. Such patients lack intentionality toward the external world and also present with abnormalities in the experience of space (e.g., abnormalities in the experience of interpersonal distance). These aberrant experiences in space and time might lead to a sort of detachment from reality. In other words, there is a "loss of vital contact with reality," which can be considered as a core feature of autism in schizophrenia spectrum disorders.

Although there are descriptions regarding abnormal experience of time [14-16], standardized instruments quantifying the experience of space and time in schizophrenia spectrum disorders are lacking [12, 13]. In fact, several observations reporting an abnormal experience of time in schizophrenia have been reported, since the original description by Minkowski [14], many of which focusing on "time fragmentation." Temporal fragmentation is indeed the most common abnormality related to the experience of time in schizophrenia, especially in patients with acute psychosis [14, 17]. By contrast, the phenomenological experience of space has been rather neglected [18]. Actually, the abnormal experience of space and time in schizophrenia spectrum disorders has not yet been properly addressed. In this sense, the phenomenological approach to space and time experience may provide a shared feature or "common currency" [19, 20] with analogous temporal and spatial changes at the neuronal level of the brain.

The Examination of Anomalous Self Experience [21] and the Examination of Anomalous World Experience [22] scales include questions on the experience of space or time, but no unified and systematic scale for the experience of space and time in schizophrenia spectrum disorders has yet been proposed. Therefore, the aim of our study was to introduce a novel scale for space and time experience in psychosis (STEP) targeting schizophrenia spectrum disorders. In addition, we explored how the STEP scale might help distinguishing subgroups of patients with schizophrenia spectrum disorders from those with predominantly affective symptoms and how this relates to other psychopathological dimensions (including ego disorder, positive, and negative symptoms).

We first introduce a detailed description of the STEP scale. Then, we report the results of an empirical investigation to validate the STEP scale in a small sample of subjects. Finally, we discuss the main features, advantages, and limitations of the proposed scale.

### **STEP Scale**

Table 1 summarizes items proposed to assess the experience of space (space subscale), and Table 2 summarizes items proposed to assess the experience of time (time subscale), using the STEP scale. The proposed items for the STEP space subscale are: item 1 (hyperreflectiveness of movements) [23], item 2 (body discoordination) [23], item 3 (disembodiment) [23], item 4 (lack of intentionality toward the external world) [21], item 5 (lack of internal intentionality) [21], items 6 and 7 (interpersonal distance too close and/or too distant) [12, 21, 22], items 8 and 9 (distance to physical objects and space too close and/or too distant) [22], item 10 (body fragmentation) [21], item 11 (space and world fragmentation) [22], item 12 (space and self-fragmentation) [unpubl. data], item 13 (sensory bombardment) [18], and item 14 (spatial disorientation) [18].

The proposed items for the STEP time subscale are: item 1 (present and future are dominated by the past) [24], item 2 (future directedness collapses, because past is overwhelming) [17], item 3 (present time experience) [17], item 4 (future time experience) [17], items 5 and 6 (time speed is slower and/or faster) [22], item 7 (time fragmentation) [14], item 8 (future premonitions) [14], item 9 (anisotropy) [21], item 10 (present time is felt as too much prolonged) [unpubl. data], and item 11 (time synthesis) [14].

#### **Material and Methods**

#### Participants

Thirty participants (mean age = 36 years; standard deviation [SD] = 7.4; 12 women) were recruited for the current study. Nine patients (mean age = 33 years; SD = 8.2; 2 women) had schizophrenia spectrum disorders, and their clinical profile of psychosis did not encompass a noticeable affective domain. Ten patients (mean age = 32 years; SD = 5.4; 6 women) had predominant affective symptoms, and their clinical profile did not encompass psychotic symptoms at all. We also included 11 healthy control subjects (mean age = 41 years; SD = 4.5; 4 women).

Table 1. STEP space subscale

ltems	<ol> <li>Hyperreflective- ness of movements</li> </ol>	2. Body discoordination	3. Disembodiment	4. Lack of intentionality toward the external world	5. Lack of internal intentionality	6. Interpersonal distance too close	7. Interpersonal distance too distant	8. Distance to physical objects and space too distant	9. Distance to phy sical objects and space too close	10. Body fragmentation	11. Space and world fragmentation	12. Space and self-fragmentation	13. Sensory bombardment	14. Spatial disorientation
Description	Patients have to intensively concentrate on every single movement, obceause, they are unable to fulfill their actions	Body actions are not synchronized and constituted as a whole, but rather pieced together ins successions of fragmented frigid, angular, and slow features	Patients describe themselves as deanimated bodies (cyborgs) or disembodied They offer experience experience experience spectators of their body	A pervasive or frequently recurrent sense of inexplicable mental or physical dampauin of immediate diminished energy, spontaneity, lack of "Elan vital" (EASE 2.18)	A subjective disturbance of disturbance of urbught energy" or intrelectual purpose. Difficultes in planning and structuring a structuring a structuring a structuring (EASE 1.11)	Immediate feeling of being imaded, constrained, or threatened by sometow, in a passive, sometow, in a passive, exposed position exposed position at the mercy of might be might be exportened as undamiliar, strange, and 4.43, (MS A2.1 and A3.1)	Feelings of being detached from others, such as remoteness. remoteness py others. Patients get too closed in their inne world (EAWE 3.2)	External space and physical objects are perceived as too distant. Space might also be might also be infinite. unreal, and threatening (EAWE] 4.2 and 1.8.5)	Space and objects are fait as too muchs closer, sometimes, the patient is unable to unable to pens, a physical intermined and and which external objects seem to be within the patient's both in the patient's both out and external objects seem to be with the unside of the outside world (EAWE 1.7.1 and 1.17).	It may include the perception of constriction of single body parts or the whole bodyatternatively, those parts attively, those parts attively, those parts attively whole body) may be perceived as becoming thinner, pressed down, or diminished. Also, pressed down, or down, or diminished. Also, pressed down, or diminished. Also, pre	A scene, landscape, or the surrounding coold toses its coold toses tes coold toses tes objects seem to disconnected from disconnected from their context, and disconnected from their context, and their context, and disconnected from their context, and disconnected from their context, and disconnected from their context, and disconnected from their context, and disconnected from t	Emotions are projected into projected into emotional experiences may be experienced as disconnected from the patients	Patients feel the In a familar external space as location, subject too much effect completely stimulating and lost and overwherming, disorientated. In the effect on the effect on the prediction track perspectives because they seem become misleading. The sensory subject we state at the same time at the same time	In a familiar location, subjects feel completely feel completely disortentated. peptortials become become accompanied by accompanied by accompanied by a subjective states o disortentation and confusion
Related reference	Hirjack D. Breyer T, Fuchs T. Euchs T. Disturbance of intentionality: a phenomenological study of body- struction fist- struction fist- schizophrenia. <i>PloS</i> or g0)er23662. https://doi. org/10.1371/ pome.0073662.	Hirjack D, Brever T, Thomann PA, Fuchs T. Disturbance of interntonality: a phenomenological study of body- symptoms in schizophrenia. PloS org/10.137 1/ poumal.	Hirjack D, Breyer T, Fuchs T. Disturbance of Disturbance of Disturbance of Disturbance of Disturbance of Disturbance of Disturbance of phenomenological activation for the symptoms in thress. 490; e73662. https://doi. 0010.1377/ pone.0073662.	Parmas et al. EASE Psychopathology, 2005;38:236–258, https://doi. 0 org/10.115 9 /000088441	Parmas et al. EASE 2005/a02140-09/ https://doi. 002/10.115 9/000088441	Parnas et al. EAE. Psychopathology. Psychopathology. https://doi. 900008841 Stanghellini G. Stanghellini G. Stanghellini G. Stanghellini G. Stanghellini G. Stanghellini G. Stanghellini G. Starkopathology. 20(3):1–13	Sass et al. EAME Psychopathology. 50(1):10-54	Sass et al. EAWE. <i>Psychopathology.</i> Psychopathology. https://doi. 9/000454928	Sass et al. EAWE. Psychopathology. Psychopathology. https://doi. org/10.115 9/000454928	Parnas et al. EASE. 2005;38:28–258. https://doi. 0rg/10.115 9/00008441	Sass et al. EAWE. <i>Brithopathology.</i> https://doi. https://doi. 9/000454928	Clinical descriptions from schizophrenic patients	Stanghellini G et al. Abnormal space experience in persons with persons with empirical qualitative study. <i>Glizophrenia</i> <i>Bulkein</i> . 2020/46(3):530– 533/ https://doi. 033/ htt	Stanghellmi G et al. Abnormal apace experience grape experience in persons with empirical empirical empirical guiltetin <i>Bulletin</i> 2020/doi(3):530- 2020/doi(3):530- 2020/doi(3):530- 2020/doi schbul/sbz107 schbul/sbz107

STEP, space and time experience in psychosis; ARS, Autism Rating Scale; EASE, Examination of Anomalous Self Experience; EAWE, Examination of anomalous world experience.

time experience in persons with schizo-phrenia. *Schizophrenia* Bulletin. 2016;42 (1):45–55. https://doi. org/10.1093/schbu l/ sbv052 time is concentrated in Stanghellini G, et al. Psychopathology of lived time: abnormal because it seems that lime synthesis is lost, the present moment 11. Time synthesis 10. Present time is felt as too much prolonged ("longer now") are perceived by other people as distinct, are often felt by patients as Kent, Nelson, and Northoff [unpubl. data] similar and simultane-Events in time, which snc for patients, which have the feeling that they are andcannot synchronize Parnas et al. Examina-tion of anomalous self with their environmen Mental time traveling and future) is difficult across past, present, stuck in the present https://doi. org/10.1159/0000 Psychopathology. 2005;38:236–258. experience (EASE). 9. Anisotropy 38441 as being about to happen, and other times future is felt as persons with schizo-phrenia. Schizophrenia Bulletin. 2016;42 Future is experienced as a series of premonitions: 8. Future premonitions hreatening is perceived sometimes something (1):45–55. https://doi. org/10.1093/schbu l/ sbv052 Stanghellini G, et al. Psychopathology of lived time: abnormal ndifferent or even as time experience in ionexistent at all persons with schizo-phrenia. *Schizophrenia Bulletin*. 2016;42 7. Time fragmentation nanifest as time being vithout any associated (1):45–55. https://doi. org/10.1093/schbu l/ sbv052 Stanghellini G, et al. Psychopathology of lived time: abnormal Time is experienced as ragmented, and with felt as a series of photographs, al ong dysconnectivity in its with feelings of astonishment and perplexity or even synthesis. This may time experience in ignificance https://doi. org/10.1159/0004 that perceived by meaninglessness) EAWE 2.1.1) Sass et al. EAWE. Psychopathology. 50(1):10–54. 6. Time speed is (e.g., faster than aster in general, along with perplexity and experienced as different levels speed is other people, aster across 4928 faster perplexity and meaningothers; slower in general (EAWE 2.2.1). Here, the key feature is the loss of 5. Time speed is slower Time speed is slower than that perceived by (along with feelings of completely stopped Sass et al. EAWE. *Psychopathology*. 50(1):10–54. lessness), or even dynamics of time nonexistent, possibly because of worries and fears 4. Future time experienand after psychosis. Schizophrenia Research Cognition. 2019;17:1–9. https://doi. org/10.1016/j. Vogel et al. Disturbed time experience during Future is experienced as being very difficult, lacking any signifi-cance, or even felt as scog.2019.100136 e sharing a normal life with others, or with significant and after psychosis. https://doi. org/10.1016/j. scog.2019.100136 Research Cognition. 2019;17:1–9. experience during Present is experi-Vogel et al. Disturbed time enced with difficulties of 3. Present time Schizophrenia experience passivity meaninglessness, or even the feeling of the past as Research Cognition. 2019;17:1–9. https:// ness collapses, because the past is excess of traumatic memories or perplexity, 2. Future directedand after psychosis. doi.org/10.1016/j. scog.2019.100136 experience during past and present/ There is a dyscon nection between Vogel et al. Disturbed time overwhelming future, due to Schizophrenia nexistent ysis. Journal of Affective Disorders. 2015;175:359– 372. https://doi. org/10.1016/1jad. 2014.12.057 1. Present and future are dominated by the past dominated by the past, mainly because of feeling guilt requiring Depression: a meta-anal-Present and future are Thones S, Oberfeld D. Time perception in punishment Description Related reference tem

The diagnosis of all patients was made in consensus by two psychiatrists at two outpatient clinics, taking into account the Diagnostic and Statistical Manual of Mental Disorders, fifth edition, criteria [25]. Eight patients with schizophrenia spectrum disorders were taking antipsychotic medication. Nine patients with predominant affective symptoms were taking antidepressants. One of these patients was also under a mood stabilizer. All patients were stable and at a chronic stage of their illness.

Inclusion criteria for patients were: fulfillment of Diagnostic and Statistical Manual of Mental Disorders, fifth edition, criteria, illness duration <10 years, as well as sufficient motivation, introspective skills, and appropriate language to enroll in the interview, based on the clinical impression of both psychiatrists.

Exclusion criteria were: neurological diseases, history of alcohol or substance abuse, intellectual disability, as well as changes in psychopharmacological medication or hospitalization in the 3 months prior to inclusion in this study. No patients under the age of 18, or above the age of 50 years, were included.

A written informed consent was obtained from all participants, after a complete explanation of the study design. The study was approved by the local ethics committee.

#### Interview

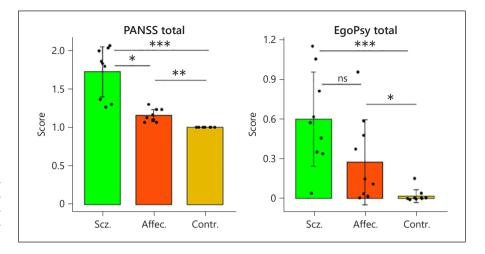
STEP, space and time experience in psychosis; EAWE, Examination of anomalous world experience.

The interview was conducted by the first author of the current study, in a semi-structured way, as an exploratory conversation, aiming at resembling the "therapeutic alliance" between patients and the psychiatrist. In other words, when the psychiatrist made a question, it never took the answer for granted without asking the question in different ways, allowing each participant to reformulate his or her own answers to different questions, examples, or even metaphors, but always keeping in mind the participant's own words.

The interview always began with a general statement by the psychiatrist telling the participant that he or she should talk about the emotional, subjective, and practical descriptions of the experience of space and time. The psychiatrist used to inform that questions were difficult to answer, not because of difficulties related to the participants themselves. Instead, such difficulties were explained to be related to the abstract style of the questions. It was also pointed out that some answers were not easy to verbally communicate. The participants were informed that neither psychiatrists nor patients were acquainted with spontaneously talking about subjective experiences of space and time. In our view, these explanations were important, because they were meant to reduce the potential anxiety of participants during the interview, and helped to prevent high expectations from participants regarding the accuracy of their answers. In summary, there was an agreement between the psychiatrist and each participant that there were no right or wrong answers. Nevertheless, the interview included specific questions about the subjective experience of time, as suggested by Stanghellini et al. [14], in order to allow participants to get more familiar with such an assessment.

Afterwards, the time subscale of STEP was applied. The interviewer psychiatrist started by reading and presenting the items in a broad way, letting the participant spontaneously talk about what he or she thought about them. Sometimes, participants made their own questions, which the psychiatrist tried to answer in an understandable way. Then, the psychiatrist also provided some examples of situations with which the participant could (or could not) identify with. The score for each tested item was attributed by the psy-

Table 2. STEP time subscale



**Fig. 1.** Bar plots for PANSS total and Ego-Psy total. Error bars represent standard error. EgoPsy, Ego-Psychopathology Inventory; PANSS, Positive and Negative Syndrome Scale.

chiatrist, after taking together the abovementioned information. Finally, the space subscale of STEP was applied in a similar way. This subscale did not require a prior open questionnaire though, because the subjective experience of space was considered to be much easier to understand by the participants.

As previously mentioned in the introduction, the STEP scale consisted of the items presented in Tables 1 and 2. Each item was scored from 1 (absent) to 5 (severely present). On some items of the STEP scale, "severely present" actually means that the corresponding abnormality was present almost every day (i.e., the rating is about frequency). On other items of the STEP scale, the abovementioned expression refers to the most severe degree of psychopathology.

#### Additional Psychopathological Scales

We also applied the following psychopathological scales to all participants:

- 1. The Positive and Negative Syndrome Scale (PANSS) [26], a 30item clinical scale that evaluates positive, negative, and general symptoms in schizophrenia. Each item was rated on a 7-point symptom severity scale, ranging from 1 (absent) to 7 (extremely severe).
- 2. Ego-Psychopathology Inventory [27], a 53-item clinical scale that evaluates identity, demarcation, consistency/coherence, activity, vitality, overcompensation, body, thought process, and psychomotor behaviors. Each item was rated on a 3-point severity scale, ranging from 0 (absent) to 2 (present one or more times).

#### Statistical Analyses

Statistical analyses were carried out using IBM SPSS software version 27 (https://www.ibm.com/analytics/spss-statistics-software). The significance level for all statistical comparisons was set at a p value <0.05. Scores were treated as continuous variables, to better illustrate the distribution of data, which was not normal. Therefore, we used nonparametric tests.

The Kruskal-Wallis test was used to compare all psychopathological scores among the three groups (patients with schizophrenia spectrum disorders, patients with predominantly affective symptoms, and healthy control subjects). We also used the Spearman's rank correlation coefficient ( $r_s$ ) to test associations among the STEP scale scores and the remainder psychopathological scores.

In order to validate the STEP scale, we used Cronbach's alpha values as a measure of internal consistency, as well as convergent and divergent validity measures. For the latter, Bonferroni-corrected bivariate Spearman's rank correlation coefficients were calculated, using the psych 2.1.3 package of R (https://www.r-project. org/) [28].

#### Results

# Differences between Patients with Schizophrenia Spectrum Disorders, Patients with Predominantly Affective Symptoms, and Healthy Control Subjects

As expected, patients belonging to the schizophrenia spectrum disorders group were found to score significantly higher than subjects belonging to the remainder two groups in general psychopathological scales targeting schizophrenia, such as the PANSS (H = 26.711, p < 0.001) and the Ego-Psychopathology Inventory (H = 16.584, p < 0.001) Figure 1. The abovementioned preliminary results suggest that despite not being in the acute stage, patients belonging to the schizophrenia spectrum disorders group still displayed many typical features of psychosis.

#### STEP Total Scores

Almost all patients with schizophrenia spectrum disorders scored higher in the STEP scale than subjects belonging to the remainder two groups. Crucially, this confirms the occurrence of major changes in the experience of space and time in patients with schizophrenia spectrum disorders.

#### Table 3. Convergent and divergent validity of STEP

	STEP space	STEP time	STEP space and time	STEP space SCZ	STEP time SCZ	STEP space and time SCZ
Cronbach's α	0.903	0.873	0.940	0.756	0.826	0.867
Convergent validity						
PAUSS	0.78***	0.66***	0.75***	0.27 <sup>†</sup>	0.11 <sup>†</sup>	0.13 <sup>†</sup>
PANSS-negative	0.71***	0.57**	0.67***	-0.01 <sup>+</sup>	-0.01 <sup>+</sup>	-0.14 <sup>†</sup>
Divergent validity						
PANSS positive	0.42 <sup>†</sup>	0.39 <sup>†</sup>	0.39 <sup>†</sup>	0.05 <sup>+</sup>	-0.16 <sup>†</sup>	-0.1 <sup>+</sup>
Ego-psychopathology activity	0.72***	0.78***	0.8***	0.67 <sup>†</sup>	0.42 <sup>†</sup>	0.7 <sup>†</sup>
Ego-psychopathology thought process	0.65***	0.75***	0.74***	0.66 <sup>†</sup>	0.7 <sup>†</sup>	0.59 <sup>†</sup>

Bonferroni-corrected bivariate Spearman's rank correlation coefficients. The three left columns show the valid values for the total sample. The three right columns show results from patients with schizophrenia spectrum disorders (n = 9) only. STEP, space and time experience in psychosis; PANSS, Positive and Negative Syndrome Scale. <sup>†</sup> p > 0.05; \*\* p < 0.01; \*\*\* p < 0.001.

# Internal Consistency and Validity of the STEP Scale

Table 3 presents internal consistency values for the STEP scale and the corresponding subscales. In addition, convergent validity was confirmed for all scales. This means that our proposed scale correlates, as predicted, with stable (cf., permanent) abnormalities typical of schizophrenia spectrum disorders, such as negative symptoms. Space, time, and total STEP scores only showed divergent validity with respect to the PANSS positive scores. This means that our proposed scale does not correlate with symptoms of schizophrenia spectrum disorders that may vary along the clinical course of illness.

# Space and Time STEP Subscales Discriminant Items

Regarding the space subscale of STEP, patients belonging to the schizophrenia spectrum disorders group scored significantly higher than subjects belonging to the remainder two groups both in total and single items of the STEP space subscale. Regarding the latter, it should be pointed out that items 2, 4, 7, 12, 13, and 14 seemed to provide the best discriminant values between the schizophrenia spectrum disorders group and the remainder two (Fig. 2a).

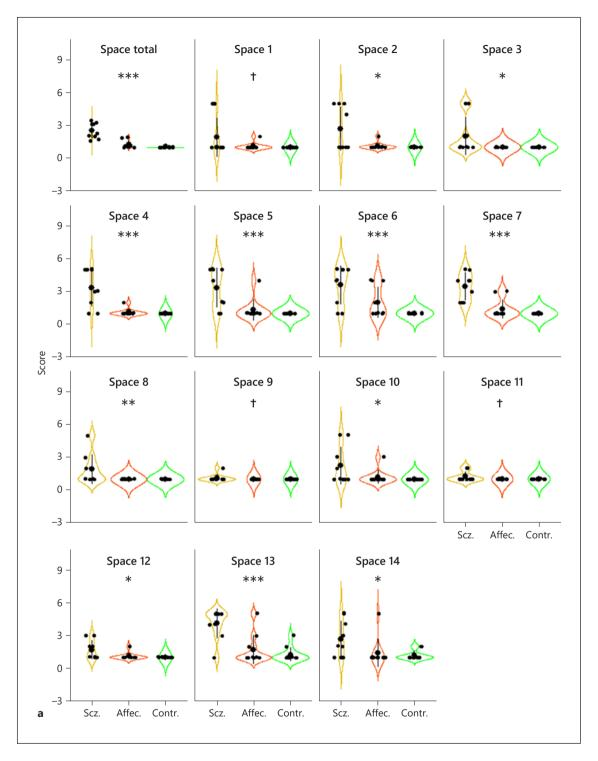
Regarding the time subscale of STEP, patients belonging to the schizophrenia spectrum disorders group also scored significantly higher than subjects belonging to the remainder two groups, both in total and single items of the STEP time subscale. In particular, items 3, 5, 7, 8, and 9 seemed to provide the best discriminant values between the schizophrenia spectrum disorders group and the remainder two (Fig. 2b). Crucially, patients belonging to the predominantly affective group scored higher on item 1 relative to patients with schizophrenia spectrum disorders.

# Correlations among Space and Time Subscale and General Psychopathology Scores

We found a strong and significant correlation between STEP space total and time total subscale scores ( $r_s = 0.79$ ; p < 0.001) in all subjects. We also found a strong and significant correlation between the STEP space subscale and the PANSS total scores ( $r_s = 0.775$ ; p < 0.001), as well as between the STEP space subscale and the Ego-Psychopathology Inventory total scores ( $r_s = 0.699$ ; p < 0.001). Moreover, we found a strong and significant correlation between the STEP time subscale, the PANSS total ( $r_s =$ 0.845; p < 0.001), and the Ego-Psychopathology Inventory ( $r_s = 0.699$ ; p < 0.001) scores. These preliminary findings suggest that changes in space and time experience are associated with an increased severity of psychotic symptoms. Partial correlations controlling for the predominant type of pathology are presented in Figure 3.

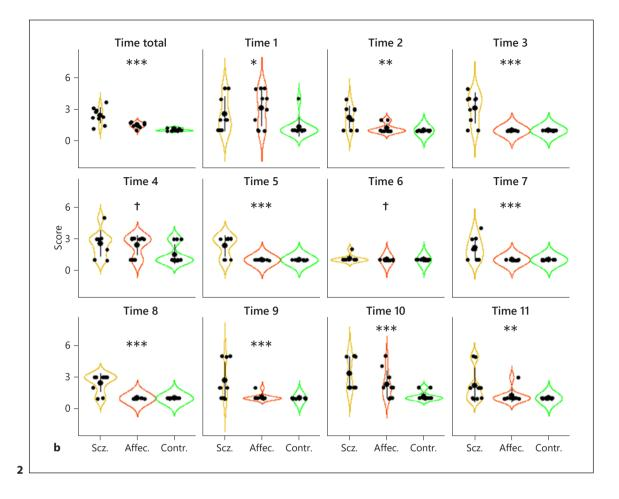
# **Discussion/Conclusion**

In this study, we introduced a novel scale to assess STEP. Our results showed a high validity and reliability for STEP. We also demonstrated that STEP can help differentiating patients with schizophrenia spectrum disorders from patients with predominant affective symptoms. Finally, we have found an association of STEP scores with the presence and severity of psychopathological symptoms. Taken together, our preliminary findings suggest



**Fig. 2.** Violin plots for each of the space (**a**) and time (**b**) items, as well as for the total STEP score. STEP, space and time experience in psychosis.

(Figure continued on next page.)



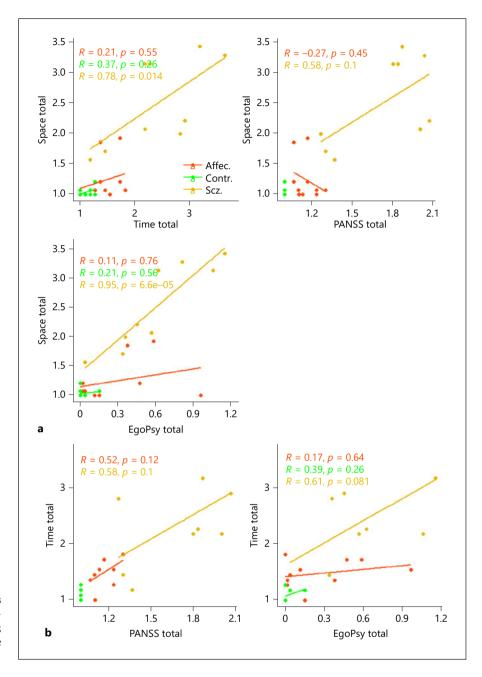
that STEP might be a useful measure for the assessment of schizophrenia spectrum disorders.

Regarding the experience of time in schizophrenia, it is noteworthy to point out that the items differentiating patients belonging to the schizophrenia spectrum disorders group from the other two groups were items 3, 5, 7, 8, and 9 of the STEP time subscale. Interestingly, these items correspond to the Minkowski's original description of schizophrenic autism. Explicit time desynchronization and autistic withdrawal may be a reaction to time disturbances. In particular, these items also resemble, in part, the proposals of Fuchs and Van Duppen [15] of implicit and explicit time disturbances in schizophrenia:

- Item 3 may resemble an explicit desynchronization from the social atmosphere;
- Item 5 may correspond to explicit retardation of time, specifically with feelings of perplexity and meaningless;
- Item 7 may resemble implicit and explicit time disturbances, such as fragmentation of the "intentional arc";
- Item 8 may resemble implicit time disturbance or weakening of the protentional/retentional structure; and

• Item 9 may also correspond to what Ellenberger [29] describes as patients with schizophrenia feeling as being "fixed" in their present moment.

Similar observations were also found by Stanghellini et al. [18] in a semiquantitative study, particularly time fragmentation and future premonitions. Regarding the latter, Fuchs [15, 16] pointed out that protention is particularly altered in schizophrenia. Protention defines the probability of an event occurring in sequence to the present one. As such, protention relates to Fuchs's proposal [16] of a "cone of probability," in which the determination of the next event becomes increasingly difficult when the former one vanishes as time goes by. In keeping with this proposal, the "cone of probability" is abnormally weakened and disrupted. By virtue of a loss in the "cone of probability," patients with schizophrenia may remain unable to perform protention and, therefore, become unable to predict at an implicit time level. This is entirely consistent with schizophrenia deficits related to volatility of temporal prediction (at a millisecond range), as observed by Giersch's group [30-34]. Hence, what is described as



**Fig. 3.** Correlation between different scales and space total (**a**) and time total (**b**). Ego-Psy, Ego-Psychopathology Inventory; PANSS, Positive and Negative Syndrome Scale.

"temporal prediction of implicit time," using the psychology language, may be related to the loss of protention and its "cone of probability" at the phenomenological level.

Regarding the experience of space in schizophrenia, our results show that the best single items to characterize patients with predominant psychotic symptoms were items 2, 4, 7, 12, 13, and 14 of the STEP space subscale. These results are also in line with a recent study by Stanghellini et al. [18]. In particular, item 7 may resemble the experience of "centrality/invasiveness of the peri-person-

Scale for Space and Time Experience in Psychosis

al space" [18]. Interestingly, these authors pointed out that patients with schizophrenia need a wider interpersonal space while in social interaction [18]. Moreover, item 13 may correspond to "itemization and perceptive salience," whereas item 14 may resemble "alteration of quality of the environment," as proposed by the same authors [18]. Moreover, items 2, 4, and 12 of the STEP space subscale seem to be related to body disturbance, perceived as an "inner space" predisposing to space disturbances [18].

Furthermore, the abovementioned results might be understood through the lens of multisensory integration research. This concept considers the processing of a sensory input using various complementary modalities, the combination of which enabling to solve potential conflicts in representing the body and the world at a conceptual level [35]. In this sense, patients with schizophrenia seem to display a decreased sense of body ownership and an impaired capacity of self-other distinction, attributable to deficits in multisensory integration [35]. In other words, body discoordination, lack of intentionality toward the external world, interpersonal distance too distant, and self-space fragmentation might be conceptualized as a reduced multisensory integration secondary to a weakened body representation. Moreover, sensory bombardment and spatial disorientation might be caused by imprecise or unreliable internal predictions, which might predispose patients with schizophrenia to depend more intensively on aberrant salience of prediction errors related to perception [36, 37].

As previously mentioned, the STEP scale was grounded on the Examination of Anomalous Self Experience scale [21], the Examination of Anomalous World Experience scale [22], and the Autism Rating Scale [12, 13]. Nevertheless, several items of the STEP scale were slightly modified. For instance, items 1, 2, and 3 of the STEP space subscale were mainly grounded in qualitative research on body disturbance phenomena in schizophrenia [23], and item 12 was clearly inspired by our own observations and clinical experience.

Our study showed how important it is to revisit the concept of schizophrenic autism [38], not only according to the classical notions but also according to recent proposals by means of which abnormalities in space and time experience actually explain the detachment from reality of patients with schizophrenia [39].

The main limitation of our study was the small sample size. For this reason, it might be regarded as a pilot study conveying preliminary findings. The fact that all interviews were carried out by the first author of the current study might also be regarded as a limitation.

Our results seem to suggest that items 3, 5, 7, 8, and 9 of the STEP time subscale as well as items 2, 4, 7, 12, 13, and 14 of the STEP space subscale might be of particular interest in clinical practice. This can pave the way for a proposal of a short version of STEP. Further (pilot) studies are warranted to address this hypothesis.

In conclusion, we postulate that the STEP scale may become a standardized and quantifiable instrument to assess disturbances of space and time experience, or to assess a so-called "spatiotemporal psychopathology" [40–42], which might become an additional dimension of symptoms or a "common currency" (cf., shared feature) [19, 20] among neural and mental features of psychosis, as investigated in phenomenology, psychology, and neuroscience (see online supplementary material 1 and 2, available at www.karger.com/doi/10.1159/000519500).

# Acknowledgment

We would like to thank neurophilosopher Philipp Klar for some suggestions regarding our manuscript.

# **Statement of Ethics**

This study protocol was reviewed and approved by the Ethics Committee of the "Hospital de São João/Faculdade de Medicina da Universidade do Porto" (approval number 169-21). All participants gave their written informed consent after an oral and written explanation of the study.

# **Conflict of Interest Statement**

The authors have no conflicts of interest to declare.

# **Funding Sources**

This study had no funding sources.

# **Author Contributions**

Filipe Arantes-Gonçalves performed all the interviews and wrote parts of the manuscript; Angelika Wolman wrote parts of the Methods and Results section and carried out statistical analyses; António José de Bastos-Leite supervised and critically thoroughly revised the final versions of the manuscript; Georg Northoff supervised the study design and suggested relevant literature. All authors approved the final version of the manuscript.

# **Data Availability Statement**

All data generated or analyzed during this study are included in this article and its online supplementary material files. Further enquiries can be directed to the correspondent author.

# © Free Author Copy - for personal use only

ANY DISTRIBUTION OF THIS ARTICLE WITHOUT WRITTEN CONSENT FROM S. KARGER AG, BASEL IS A VIOLATION OF THE COPYRIGHT. Written permission to distribute the PDF will be granted against payment of a permission fee, which is based on the number of accesses required. Please contact permission@karger.com

#### References

- 1 Bleuler E. Dementia praecox or the group of schizophrenias. New York: International Universities Press; 1950.
- 2 Silveira C, Marques-Teixeira J, de Bastos-Leite AJ. More than one century of schizophrenia: an evolving perspective. J Nerv Ment Dis. 2012 Dec;200(200):1054–7.
- 3 Minkowski E. La schizophrénie. Psychopathologie des schizoides et des schizophrénes. Paris, France: Payot; 1927.
- 4 Parnas J, Bovet P. Autism in schizophrenia revisited. Compr Psychiatry. 1991 Jan-Feb; 32(1):7–21.
- 5 Parnas J, Bovet P. Schizophrenic delusions: a phenomenological approach. Schizophr Bull. 1993 Jan;19(3):579–97.
- 6 Gundel H, Rudolf GA. Schizophrenic autism.1. Historical evolution and perspectives. Psychopathology. 1993;26(5–6):294–303.
- 7 Gundel H, Rudolf GA. Schizophrenic autism. II: proposal for a nomothetic definition. Psychopathology. 1993;26(5–6):304–12.
- 8 Parnas J, Bovet P, Zahavi D. Schizophrenic autism: clinical phenomenology and pathogenic implications. World Psychiatry. 2002 Oct;1(3):131-6.
- 9 Henriksen MG, Skodlar B, Sass LA, Parnas J. Autism and perplexity: a qualitative and theoretical study on the basic subjective experiences in schizophrenia. Psychopathology. 2010 Aug;43:357–68.
- 10 Parnas J. A disappearing heritage: the clinical core of schizophrenia. Schizophr Bull. 2011 Nov;37(6):1121–30.
- 11 Ballerini A. Understanding autism in schizophrenia. The Scientific World J. 2012 Apr; 2012:254091.
- 12 Stanghellini G, Ballerini M, Lysaker PH. Autism rating scale. J Psychopathology. 2014 Sep;20:273–85.
- 13 Palumbo D, Stanghellini G, Mucci A, Ballerini M, Giordano GM, Lysaker PH, et al. Autism rating scale: a new tool for characterizing the schizophrenia phenotype. Front Psychiatry. 2021 Jan;12:622359.
- 14 Stanghellini G, Ballerini M, Presenza S, Mancini M, Raballo A, Blasi S, et al. Psychopathology of lived time: abnormal time experience in persons with schizophrenia. Schizophr Bull. 2016 Jan;42(1):45–55.
- 15 Fuchs T, Van Duppen Z. Time and events: on the phenomenology of temporal experience in schizophrenia (ancillary article to EAWE domain 2). Psychopathology. 2017 Jan;50(1): 68–74.
- 16 Fuchs T. Temporality and psychopathology. Phenom Cogn Sci. 2013 Mar;12(1):75–104.

- 17 Vogel DHV, Beeker T, Haidl T, Kupke C, Heinze M, Vogeley K, et al. Disturbed time experience during and after psychosis. Schizophr Res Cogn. 2019 Mar 21;17:100136– 9.
- 18 Stanghellini G, Fernandez AV, Ballerini M, Blasi S, Belfiore E, Cutting J, et al. Abnormal space experience in persons with schizophrenia: an empirical qualitative study. Schizophr Bull. 2020 May;46(3):530–9.
- 19 Northoff G, Wainio-Theberg S, Evers K. Is temporo-spatial dynamics the "common currency" of brain and mind? In quest of a "spatio-temporal neuroscience". Phys Life Rev. 2020 July;33:34–54.
- 20 Northoff G, Wainio-Theberge S, Evers K. Spatiotemporal neuroscience - what is it and why we need it. Phys Life Rev. 2020 July;33: 78–87.
- 21 Parnas J, Moller P, Kircher T, Thalbitzer J, Jansson L, Handest P, et al. EASE: examination of anomalous self experience. Psychopathology. 2005 Set-Oct;38:236–58.
- 22 Sass L, Pienkos E, Skodlar B, Stanghellini G, Fuchs T, Parnas J, et al. EAWE: examination of anomalous world experience. Psychopathology. 2017 March;50(1):10–54.
- 23 Hirjak D, Breyer T, Thomann PA, Fuchs T. Disturbance of intentionality: a phenomenological study of body-affecting first-rank symptoms in schizophrenia. PLoS One. 2013 Sep;8(9):e73662.
- 24 Thones S, Oberfeld D. Time perception in depression: a meta-analysis. J Affect Disord. 2015 Apr;175:359–72.
- 25 American Psychiatric Association. Diagnostic and statistical manual of mental disorders: DSM-5(5th ed.). Washington DC: American Psychiatric Publishing; 2013.
- 26 Kay SR, Fiszbein A, Opler LA. The positive and negative syndrome scale (PANSS) for schizophrenia. Schizophr Bull. 1987 Jan; 13(2):261–76.
- 27 Scharfetter C. Ego-psychopathology: the concept and its empirical evaluation. Psychol Med. 1981 May;11:273-80.
- 28 Revelle W. Psych: procedures for psychological, psychometric, and personality research. Evanston, IL: Northwestern University; 2021. R package version 2.1.3. https://CRAN.Rproject.org/package=psych.
- 29 Ellenberger HF. A clinical introduction to psychiatric phenomenology and existential analysis. In: May R, Angel E, Ellenberger HF, editors. Existence. New York: Simon & Schuster; 1958. p. 92–124.
- 30 Giersch A, Lalanne L, van Assche M, Elliott MA. On disturbed time continuity in schizophrenia: an elementary impairment in visual perception? Front Psychol. 2013 May 28;4: 281.

- 31 Giersch A, Poncelet PE, Capa RL, Martin B, Duval CZ, Curzietti M, et al. Disruption of information processing in schizophrenia: the time perspective. Schizophr Res Cogn. 2015 May;2(2):78–83.
- 32 Giersch A, Lalanne L, Isope P. Implicit timing as the missing link between neurobiological and self disorders in schizophrenia? Front Hum Neurosci. 2016 Jun;10:303.
- 33 Martin B, Franck N, Cermolacce M, Falco A, Benair A, Etienne E, et al. Fragile temporal prediction in patients with schizophrenia is related to minimal self disorders. Sci Rep. 2017 Aug;7:8278.
- 34 Martin B, Franck N, Cermolacce M, Coull JT, Giersch A. Minimal self and timing disorders in schizophrenia: a case report. Front Hum Neurosci. 2018 Apr;12:132.
- 35 Klaver M, Dijkerman HC. Bodily experience in schizophrenia: factors underlying a disturbed sense of body ownership. Front Hum Neurosci. 2016 Jun;10:305.
- 36 Synofzik M, Thier P, Leube DT, Schlotterbeck P, Lindner A. Misattributions of agency in schizophrenia are based on imprecise predictions about the sensory consequences of one's actions. Brain. 2010 Jan;133:262–71.
- 37 Bastos-Leite AJ, Ridgway GR, Silveira C, Norton A, Reis S, Friston KJ. Dysconnectivity within the default mode in first-episode schizophrenia: a stochastic dynamic causal modeling study with functional magnetic resonance imaging. Schizophr Bull. 2015 Jan;41: 144–53.
- 38 Gipps R, De Haan S. Schizophrenic autism. In: Stanghellini G, Raballo A, Broome M, Fernandez AV, Fusar-Poli P, Rosfort R, editors. The Oxford handbook of phenomenological psychopathology. New York: Oxford University Press; 2019. p. 811–26.
- 39 Sass LA, Parnas J. Schizophrenia, consciousness, and the self. Schizophr Bull. 2003 Jan; 29(3):427-44.
- 40 Northoff G. Spatiotemporal psychopathology I: no rest for the brain's resting state activity in depression? Spatiotemporal psychopathology of depressive symptoms. J Affect Disord. 2016 Jan;190:854–66.
- 41 Northoff G. Spatiotemporal psychopathology II: how does a psychopathology of the brain's resting state look like? Spatiotemporal approach and the history of psychopathology. J Affect Disord. 2016 Jan;190:867–79.
- 42 Northoff G. Phenomenological psychopathology and neuroscience. In: Stanghellini G, Broome MR, Fernandez AV, Fusar-Poli P, Raballo A, Rosfort R, editors. The Oxford handbook of phenomenological psychopathology. New York: Oxford University Press; 2019. p. 909–24.